



Cabinless remotely operated skid steer loader.







first.green

Advantages of cabinless, remotely operated machines.



Enhanced safety

Without an operator inside, there is no risk of injury or exposure to hazardous materials, making it safer for operators and allowing for work in dangerous environments.

Versatility

Remote-operated machines can access areas where it's not feasible for a human operator to be present, such as in contaminated zones, underground, or in extreme weather conditions.



Precise control

Remote control technology often enables more precise and fine-tuned movements, leading to increased accuracy in tasks like excavation or material handling.



Adaptability

+

Remote-operated machines can be adapted for various industries and tasks, from construction and agriculture to mining and disaster response.

A

Increased maneuverability

The absence of a cabin allows for a more compact design, enabling the machine to navigate tight spaces and work in confined areas with ease.

- 14	۰.		_	
1	÷.	4		7,
5	-	-	~	$^{\prime\prime}$
-	-	_	-	/

Cost savings

Eliminating the need for a cabin reduces the weight and overall cost of the machine, making it more cost-effective and fuel-efficient.

-6	<u> </u>
1 m i	
i = 1	
125	

Battery hot swap

Our hotswap capability, ensures seamless and continuous operation. This allows for uninterrupted performance and eliminates potential downtime.



Improved visibility

Remote operation comes with advanced camera systems, providing operators with a comprehensive view of the surroundings, enhancing precision and safety.

No need for rollover and falling objects certification: Since there is no operator inside the machine, you eliminate the need for certification related to operator safety in the event of rollovers or falling objects.

Scalable lineup for every task







Lithium

Lead-acid

Lead-acid / Lithium

*models are named according to their loading capacity

Where man can't tread, we lead instead.

With remote operation and the ability to access challenging terrains where people cannot tread, our skid steer loader redefines productivity and safety, setting the industry standard for autonomy and precision.

Fully electric, noiseless, zero emission.

Powered with technology.

Cabinless Elise. No place is off-limits - we make the unreachable, operable.



Battery endurance



Dependant on use, conditions and configuration

Hinge pin height



384 mm higher reach than the competing average

Side tilt



Greater terrain performance thanks to lower center of gravity

100% electric, extremely low noise, 0 emission Expected in Q1 2024

> Lithium battery available Low operational costs Retrofitable modular construction Microspeed for precise control Self-leveling gyro platform

Chassis clearance



44 mm higher than competing average

Remote control



15 m with smart app Loading capacity



Depending on selected model

Technical specs.



GENERAL SPECIFICATIONS	
Rated load capacity	700-1 500 kg
Tipping load	1 800-2 400 kg
Minimum travel speed	0.15 km/h
Maximum speed	12-15 km/h
Maximum travel speed	12-15 km/h

MOTOR	
Electric engine type	3x Best Motor
Rated power	3x10 kW
Maximum power	3x27 kW
Maximum torque	3x160 Nm

TUNE-UP YOUR MACHINE

Options

- · Rubber or steel track set for increased traction
- Cable set pre-install for electric attachments
- Single Lifting point
- Set of wheels with universal tires, heavy terrain tires, smooth surface tires, or solid tires
- Set of marking and accessories for road operation
- · Operating camera for remote machine control

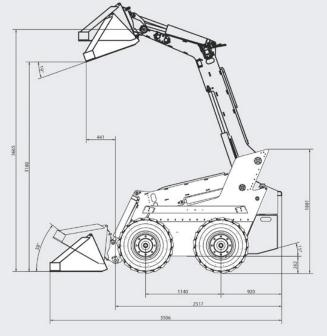
Standard features

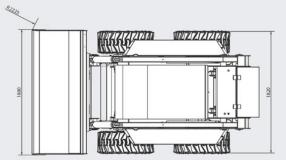
- Lithium battery with capacity 280 Ah or 420 Ah and fast charging capability
- Lead-acid battery with capacity 240 Ah or 400 Ah
- External battery charger
- Danfoss remote control
- Battery cover opening for quick battery change

- GPS module
- Apple / Android smartphone with control app
- Mandatory lightning
- Orange beacon light
- Travel alarm
- Speed coupler SAE J2513
- Self-leveling bucket system

Compare technical specifications for this product online at first.green

ELISE CBL





WEIGHTS

Rated operating weight	2 550 - 3 550 kg	
Total weight of the loader	3 250 - 5 050 kg	

HYDRAULICS	
Hydraulic oil pressure	180 Bar
Hydraulic oil flow	65 l/min
Hydraulic oil reservoir	40

Mining operation


Construction



Dangerous environments



With a wide range of attachments.



Hammer

Auger

... plus 34 other attachments on first.green



For more FIRSTGREEN products, visit **first.green**

+420 737 633 733, info@first.green